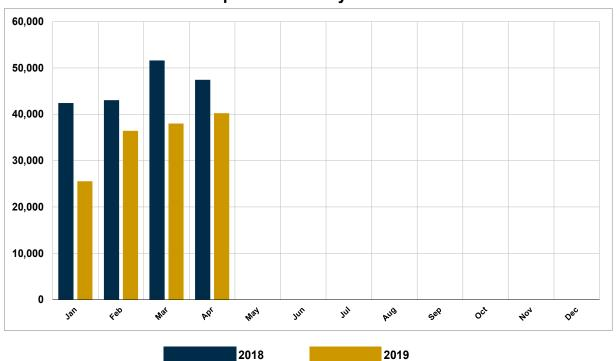


Wholesale Recreation Vehicle Shipments

	Change				Change	
	APR APR		Over	Cum.	Cum.	Year
	2018	2019	Last Year	2018	2019	To Date
Towables						
Travel Trailers (ALL)	31,464	27,815	-11.6%	123,894	94,548	-23.7%
Travel Trailers - Fifth Wheel	8,559	6,865	-19.8%	33,079	24,863	-24.8%
Folding Camping Trailers	1,040	788	-24.2%	2,764	2,652	-4.1%
Truck Campers	348	250	-28.2%	1,267	908	-28.3%
All Towable RVs	41,411	35,718	-13.7%	161,004	122,971	-23.6%
Motorhomes						
Conventional (Type A)	2,020	1,538	-23.9%	8,525	6,309	-26.0%
Van Campers (Type B)	562	261	-53.6%	1,868	1,103	-41.0%
Mini (Type C)	3,449	2,726	-21.0%	13,131	9,836	-25.1%
All Motorhomes	6,031	4,525	-25.0%	23,524	17,248	-26.7%
Total RV Shipments	47,442	40,243	-15.2%	184,528	140,219	-24.0%

Total Shipments Monthly vs. Last Year

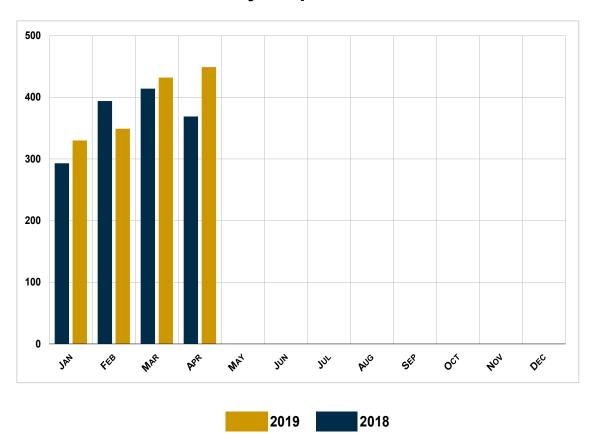


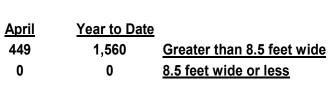


Wholesale Park Model RV Shipments

	Change			Change		
	April	April	Over	Cum.	Cum.	Year
	2018	2019	Last Year	2018	2019	To Date
Park Model RVs	369	449	21.7%	1,470	1,560	6.1%

Total Monthly Shipments vs. Last Year





^{*} Year to date numbers can differ from reported numbers.



PMRV SHIPMENT DESTINATIONS - APRIL 2019

Total Units = 375

Pacific	76	20.27%
Alaska	0	0.00%
California	57	15.20%
Hawaii	0	0.00%
Oregon	11	2.93%
Washington	8	2.13%

Mountain	42	11.20%
Arizona	33	8.80%
Colorado	2	0.53%
Idaho	3	0.80%
Montana	0	0.00%
Nevada	2	0.53%
New Mexico	0	0.00%
Utah	1	0.27%
Wyoming	1	0.27%

W W A 4 I		= ===
W. No. Central	29	7.73%
lowa	1	0.27%
Kansas	0	0.00%
Minnesota	16	4.27%
Missouri	9	2.40%
Nebraska	0	0.00%
No. Dakota	1	0.27%
So. Dakota	2	0.53%

W. So. Central	69	18.40%
Arkansas	3	0.80%
Louisiana	7	1.87%
Oklahoma	4	1.07%
Texas	55	14.67%

E. No. Central	41	10.93%
Illinois	2	0.53%
Indiana	4	1.07%
Michigan	6	1.60%
Ohio	12	3.20%
Wisconsin	17	4.53%

E. So. Central	4	1.07%
Alabama	0	0.00%
Kentucky	0	0.00%
Mississippi	0	0.00%
Tennessee	4	1.07%

Outside US	15	4.00%
Asia	0	0.00%
Canada	15	4.00%
Europe	0	0.00%
Other	0	0.00%

Canada	15	100.00%
Alberta	1	6.67%
British Columbia	1	6.67%
Manitoba	0	0.00%
New Brunswick	0	0.00%
Newfoundland	0	0.00%
Nova Scotia	0	0.00%
Northwest Territories	0	0.00%
Ontario	11	73.33%
Prince Edward Island	0	0.00%
Quebec	0	0.00%
Saskatchewan	2	13.33%
Yukon	0	0.00%

South Atlantic	57	15.20%
Delaware	2	0.53%
Florida	12	3.20%
Georgia	1	0.27%
Maryland	0	0.00%
No. Carolina	14	3.73%
So. Carolina	19	5.07%
Virginia	9	2.40%
West Virginia	0	0.00%

Mid Atlantic	32	8.53%
New Jersey	13	3.47%
New York	0	0.00%
Pennsylvania	19	5.07%

New England	10	2.67%
Connecticut	0	0.00%
Maine	8	2.13%
Massachusetts	0	0.00%
New Hampshire	0	0.00%
Rhode Island	0	0.00%
Vermont	2	0.53%

^{*} Destination Totals might not match shipment totals