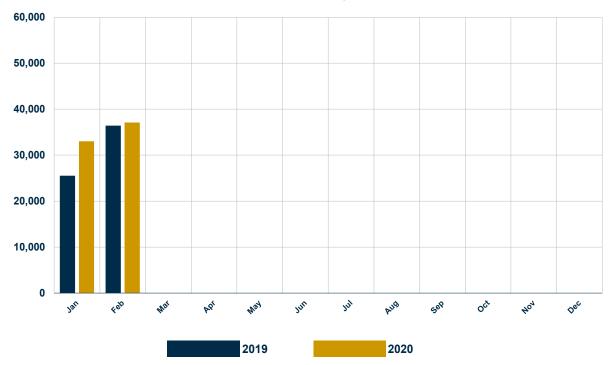


Wholesale Recreation Vehicle Shipments

	Change				Change	
	FEB	FEB Over		Cum.	Cum.	Year
	2019	2020	Last Year	2019	2020	To Date
Towables						
Travel Trailers (ALL)	24,229	25,161	3.8%	41,031	47,839	16.6%
Travel Trailers - Fifth Wheel	6,838	7,076	3.5%	10,927	13,142	20.3%
Folding Camping Trailers	634	613	-3.3%	1,122	1,067	-4.9%
Truck Campers	175	319	82.3%	419	556	32.7%
All Towable RVs	31,876	33,169	4.1%	53,499	62,604	17.0%
Motorhomes						
Conventional (Type A)	1,741	1,368	-21.4%	3,243	2,620	-19.2%
Van Campers (Type B)	317	381	20.2%	672	855	27.2%
Mini (Type C)	2,487	2,195	-11.7%	4,547	4,037	-11.2%
All Motorhomes	4,545	3,944	-13.2%	8,462	7,512	-11.2%
Total RV Shipments	36,421	37,113	1.9%	61,961	70,116	13.2%

Total Shipments Monthly vs. Last Year

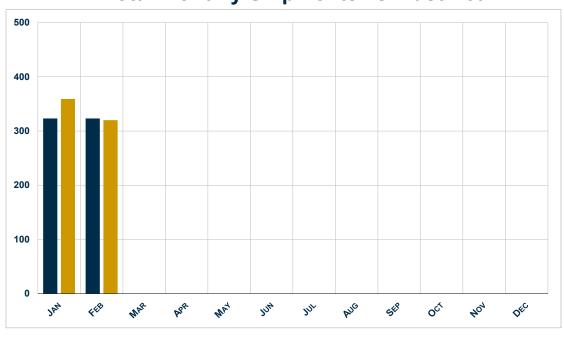


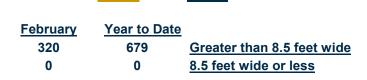


Wholesale Park Model RV Shipments

	Change			Change		
	February	February	Over	Cum.	Cum.	Year
	2019	2020	Last Year	2019	2020	To Date
Park Model RVs	323	320	-0.9%	646	679	5.1%

Total Monthly Shipments vs. Last Year





2019

2020

^{*} Year to date numbers can differ from reported numbers.

^{**} Canadian Shipments removed from monthly and year-to-date totals



PMRV SHIPMENT DESTINATIONS - FEBRUARY 2020

Total Units = 320

Pacific	40	11.80%
Alaska	0	0.00%
California	20	5.90%
Hawaii	0	0.00%
Oregon	13	3.83%
Washington	7	2.06%

Mountain	54	15.93%
Arizona	32	9.44%
Colorado	6	1.77%
Idaho	5	1.47%
Montana	0	0.00%
Nevada	2	0.59%
New Mexico	0	0.00%
Utah	9	2.65%
Wyoming	0	0.00%

W. No. Central	15	4.42%
Iowa	1	0.29%
Kansas	0	0.00%
Minnesota	13	3.83%
Missouri	0	0.00%
Nebraska	1	0.29%
No. Dakota	0	0.00%
So. Dakota	0	0.00%

W. So. Central	44	12.98%
Arkansas	1	0.29%
Louisiana	0	0.00%
Oklahoma	1	0.29%
Texas	42	12.39%

E. No. Central	48	14.16%
Illinois	3	0.88%
Indiana	5	1.47%
Michigan	4	1.18%
Ohio	16	4.72%
Wisconsin	20	5.90%

E. So. Central	6	1.77%
Alabama	0	0.00%
Kentucky	0	0.00%
Mississippi	0	0.00%
Tennessee	6	1.77%

Outside US	19	5.60%
Asia	0	0.00%
Canada	19	5.60%
Europe	0	0.00%
Other	0	0.00%

South Atlantic	77	22.71%
Delaware	9	2.65%
Florida	10	2.95%
Georgia	5	1.47%
Maryland	0	0.00%
No. Carolina	10	2.95%
So. Carolina	36	10.62%
Virginia	7	2.06%
West Virginia	0	0.00%

Mid Atlantic	26	7.67%
New Jersey	11	3.24%
New York	1	0.29%
Pennsylvania	14	4.13%

New England	10	2.95%
Connecticut	4	1.18%
Maine	2	0.59%
Massachusetts	4	1.18%
New Hampshire	0	0.00%
Rhode Island	0	0.00%
Vermont	0	0.00%

^{*} Destination Totals might not match shipment totals